

GOOD-ARK Electronics

1A,50-1000V Standard Rectifiers

Features

- Low leakage current
- Low forward voltage drop
- Glass passivated chip junction
- Moisture sensitivity: level 1, per J-STD-020
- Halogen-free according to IEC 61249-2-21 definition
- High temperature soldering guaranteed: 260 ℃/10 seconds



Applications

For use of general purpose rectification in lighting, cellular phone, portable device, power supplies and other consumer applications.

| Maximum Ratings & Electrical Characteristics(TA=25°C unless otherwise noted) | | | | | | | | | |
|---|--------------------|-------------|------|------|------|------|------|------|------|
| Parameter | Symbol | F1DS | F2DS | F3DS | F4DS | F5DS | F6DS | F7DS | Unit |
| Maximum repetitive peak reverse voltage | V _{RRM} | 50 | 100 | 200 | 400 | 600 | 800 | 1000 | V |
| Maximum RMS voltage | V _{RMS} | 35 | 70 | 140 | 280 | 420 | 560 | 700 | V |
| Maximum DC blocking voltage | V _{DC} | 50 | 100 | 200 | 400 | 600 | 800 | 1000 | V |
| Maximum average forward rectified current | I _{F(AV)} | 1 | | | | | Α | | |
| Peak forward surge current,8.3ms single half sine- wave superimposed on rated load per diode | IFSM | 25 | | | | | А | | |
| Operating junction temperature range | TJ | -55 to +150 | | | | °C | | | |
| Storage temperature range | T _{STG} | -55 to +150 | | | | | °C | | |

| Thermal-Mechanical Specifications (TA=25°C unless otherwise noted) | | | | | | | |
|--|-------------------|-----|-------|--|--|--|--|
| Parameter | Symbol | Тур | Unit | | | | |
| Thermal Resistance, Junction to Ambient | R _{θJA} | 100 | °C /W | | | | |
| Thermal Resistance, Junction to Case | R _θ JC | 20 | °C /W | | | | |
| Thermal Resistance, Junction to Lead | ReJL | 20 | °C /W | | | | |

F1DS thru F7DS GOOD-ARK Electronics

| Electrical Specifications(TA=25°C unless otherwise noted) | | | | | | | | | | |
|---|----------------|--|------|------|------|------|------|------|------|------|
| Parameter | Symbol | Test Conditions | F1DS | F2DS | F3DS | F4DS | F5DS | F6DS | F7DS | Unit |
| Forward Drop Voltage | V _F | I _F =1A | 1.1 | | | | | V | | |
| Reverse | | T _J =25°C | 5 | | | | | | | - uA |
| leakage current @VR | l _R | T _J =125°C | 50 | | | | | | | |
| Typical junction capacitance | Сл | 4.0 V 1 MHZ | 6 | | | | | pF | | |
| Typical reverse | trr | I _F =0.5A, I _R =1.0A, | | 1.8 | | | | | uS | |
| recovery time | | I _{RR} =0.25A | | | | | | | | |

Note:

1. Mounted on copper pad area of 0.2x0.2" (5.0 x 5.0mm) to each terminal.



GOOD-ARK Electronics

Ratings and Characteristics Curves

(TA = 25°C unless otherwise noted)

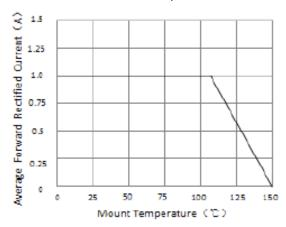


Figure 1. Forward Current Derating Curve

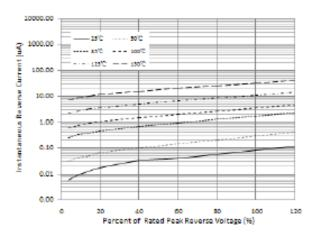


Figure 3. Typical Reverse Characteristics

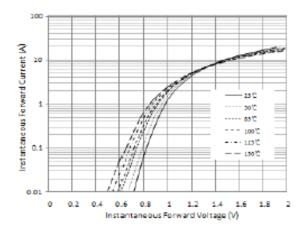


Figure 5. Typical Instantaneous Forward Characteristics

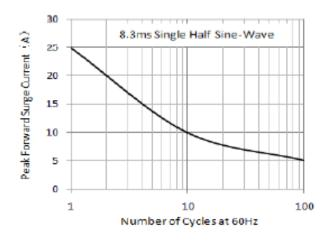


Figure 2.Maximum Non-Repetitive Peak Forward Surge Current

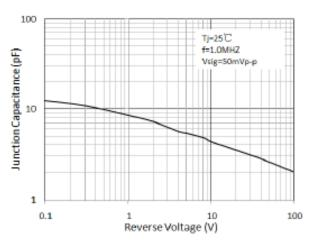


Figure 4. Typical Junction Capacitance

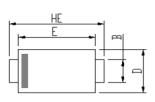


GOOD-ARK Electronics

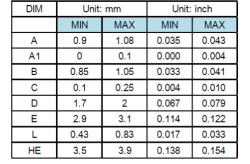
Package Outline Dimensions

in inches (millimeters)

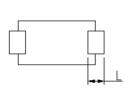
eSGA (SOD-123FL)



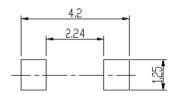








Soldering footprint



Revision History

| Document Version | Date of release | Description of changes | | | | |
|------------------|-----------------|------------------------|--|--|--|--|
| Rev.A | 2021.06.01 | Released Datasheet | | | | |
| Rev.B | 2023.10.11 | Modify document format | | | | |



F1DS thru F7DS

GOOD-ARK Electronics

Disclaimers

These materials are intended as a reference to assist our customers in the selection of the Suzhou Good-Ark product best suited to the customer's application; they do not convey any license under any intellectual property rights, or any other rights, belonging to Suzhou Good-Ark Electronics Co., Ltd.or a third party.

Suzhou Good-Ark Electronics Co., Ltd. assumes no responsibility for any damage, or infringement of any third-party's rights, originating in the use of any product data, diagrams, charts, programs, algorithms, or circuit application examples contained in these materials.

All information contained in these materials, including product data, diagrams, charts, programs and algorithms represents information on products at the time of publication of these materials, and are subject to change by Suzhou Good-Ark Electronics Co., Ltd. without notice due to product improvements or other reasons. It is therefore recommended that customers contact Suzhou Good-Ark Electronics Co., Ltd. or an authorized Suzhou Good-Ark Electronics Co., Ltd. for the latest product information before purchasing a product listed herein. The information described here may contain technical inaccuracies or typographical errors. Suzhou Good-Ark Electronics Co., Ltd. assumes no responsibility for any damage, liability, or other loss rising from these inaccuracies or errors. Please also pay attention to information published by Suzhou Good-Ark Electronics Co., Ltd. by various means, including our website home page. (http://www.goodark.com)

When using any or all of the information contained in these materials, including product data, diagrams, charts, programs, and algorithms, Please be sure to evaluate all information as a total system before making a final decision on the applicability of the information and products. Suzhou Good-Ark Electronics Co., Ltd. assumes no responsibility for any damage, liability or other loss resulting from the information contained herein.

The prior written approval of Suzhou Good-Ark Electronics Co., Ltd. is necessary to reprint or reproduce in whole or in part these materials.

Please contact Suzhou Good-Ark Electronics Co., Ltd. or an authorized distributor for further details on these materials or the products contained herein.